
Specific Configuratio	ns							
COLOR	CARBON		RED		WHITE		BLUE	
WHIP LENGTH	6 FT	10 FT	6 FT	10 FT	6 FT	10 FT	6 FT	10 FT
SWITCHED READY MODEL	UP8736S-06C	UP8736S-10C	UP8736S-06R	UP8736S-10R	UP8736S-06W	UP8736S-10W	UP8736S-06B	UP8736S-10B
MONITORED MODEL	UP8736M-06C	UP8736M-10C	UP8736M-06R	UP8736M-10R	UP8736M-06W	UP8736M-10W	UP8736M-06B	UP8736M-10B
BASIC MODEL	UP8736B-06C	UP8736B-10C	UP8736B-06R	UP8736B-10R	UP8736B-06W	UP8736B-10W	UP8736B-06B	UP8736B-10B
DESCRIPTION	RACK PDU, 82", 30A 240/415V WYE 3PH, 54-C13, IEC 309 (IP44), CORDLOK							
POWER	30A 240/415V WYE 3PH (17.2 kW)							
PLUG TYPE	IEC 309 (IP44) SPLASHPROOF							
UNIT LENGTH	82 INCHES							
RECEPTACLES	54-C13							
CORDLOK	YES							

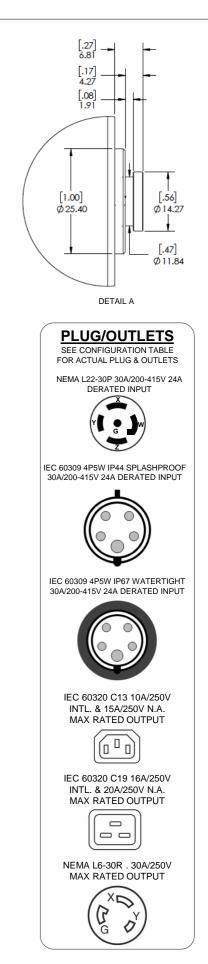
Universal Specification			
Over Current Protection	20A UL489 magnetic breakers		
Power Whip	See PDU Ratings Table - page 2		
Heavy Steel - Powder Coat Color	Per PowerLok specific configuration for color		
Rack PDU Type	Vertical Rack-mount		
Toolless Mounting: Center Spacing	61.25"		
Manufactured in the USA	Yes		
Product Warranty	3-year from date of shipment, repair or replace.		
Certification/Agency Approvals	TUV Certified to UL/CSA 60950-1 with NOM Addendum for Mexico, FCC Part 15 Class A conformance, RoHS compliant		
Operating Environment	0-60C (32-149F), 5-95% relative humidity, 0-10,000ft (0-3000 meters) elevation.		
Storage Environment	-25-65C (-13-149F), 5-95% relative humidity, 0-10,000ft (0-3000 meters) elevation.		
Chassis Dimensions (LxWxD)	82.0"L x 2.18"W x 2.0"D		
Package Dimensions (LxWxD)	90.0"L x 22.0"W x 4.8"D (3&4-Pack), 90.0"L x 11.0"W x 4.8"D (1&2-Pack)		
Pallet Dimensions (LxWxD)	92"L x 44"W x 5.0"D		
Rack PDU Weight	21.8 lbs.		
Packaged Weight (each)	23.8 lbs.		
Monitored & Switched Versions Only			
MONITORING TYPE:	REMOTE & TOUCHSCREEN DISPLAY, ENVIROLOK READY. SWITCHED READY		
Monitoring Accuracy	Voltage: +/- 0.5% at nominal. Current: within 0.5% from 1A to 30A typical. +/1% of measurement from 500mA to 30A.		
Total Unit & Group Monitoring	Aggregate (kWh, W, VA) plus Phase: A, B, C Line Currents, plus Group: 1, 2, 3 Monitoring (kWh, W, VA, PF, V, A)		
Network Interface	Ethernet RJ-45, 10 Mbit/s, 100 Mbit/s		
Transport/Internet	TCP/IP v4, v6		
Network Applications	HTTP/HTTPS Webserver SNMP-V1/V2c/V3 Network Management DHCP for dynamic IP address request from a server on the network. Remote firmware upgrade using FTP.		
Touch & Rotatable Digital Display	Touch to rotate / touch to view data screens		
Internal RMS Voltage Sensor	Yes		
Internal RMS Current Sensor	Yes		
Environmental Monitoring	Optional EnviroLok daisy chain temp/humidity (optional - up to 4 sensors).  Monitoring accuracy +/- 0.2C and +/- 2% Rh.		

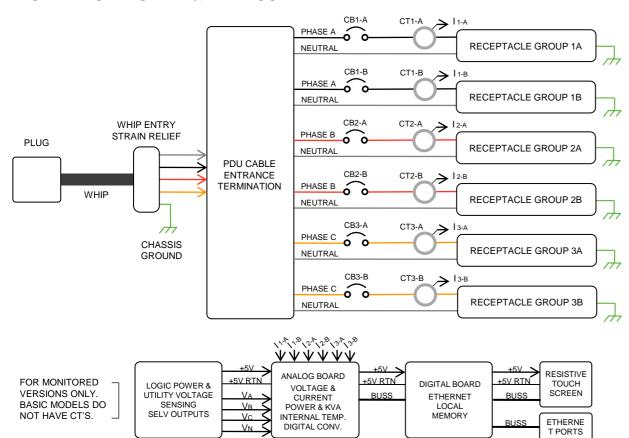
MADE AND ROBOTICALLY SOLDERED IN THE USA						
*CUSTOMER SIGNATURE:	DATE:					

## **POWERLOK** Upsite Technologies TITLE: RACK PDU SPECIFICATION DRAWING NUMBER:

UNLESS OTHERWISE SPECIFIED, ALL DIMENSIONS ARE IN MM AND TOLERANCES ARE: \*PRIOR TO MANUFACTURING, BUILD MODELS REQUIRE CUSTOMER SIGN-OFF. BY SIGNING, CUSTOMER AGREES THAT THIS ORDER IS NON-X = +/- 0.5 .X = +/- 0.25 .XX = +/- 0.13 X° = +/- 0.5° SHEET: 1 OF 2 CANCELABLE AND NON-RETURNABLE. SP-UP8736







INPUT POWER:	
WHIP TYPE	10GA 5-WIRE SOOW
VOLTAGE	240/415V WYE 3PH
FREQUENCY	50/60 HZ
RATED AMPS	30A
MAX CONT. AMPS	24A
OUTPUT POWER:	:
GROUP 1A	PH A-N, 16A MAX CONT.
GROUP 1B	PH A-N, 16A MAX CONT.
GROUP 2A	PH B-N, 16A MAX CONT.
GROUP 2B	PH B-N, 16A MAX CONT.
GROUP 3A	PH C-N, 16A MAX CONT.
GROUP 3B	PH C-N, 16A MAX CONT.

## MADE AND ROBOTICALLY SOLDERED IN THE

## **POWERLOK**

USA			· • · · - ·	·— ·	
*CUSTOMER SIGNATURE:	DATE:	UNLESS OTHERWISE SPECIFIED, ALL	Upsite Technologies		
*PRIOR TO MANUFACTURING, BUILD MODELS REQUIRE CUSTOMER SIGN-OFF. BY SIGNING, CUSTOMER AGREES THAT THIS ORDER IS NON- CANCELABLE AND NON-RETURNABLE.		DIMENSIONS ARE IN MM AND TOLERANCES ARE: X = +/- 0.5	TITLE: RACK PDU SPECIFICATION		
		.X = +/- 0.25 .XX = +/- 0.13 X° = +/- 0.5°	DRAWING NUMBER: SP-UP8736	SHEET: <b>2 OF 2</b>	

THIS SPECIFICATION AND ITS CONTENTS ARE THE PROPERTY OF Upsite Technologies AND SHALL NOT BE COPIED OR REPRODUCED FOR ANY PURPOSES OTHER THAN APPLICATION OF PRODUCT MANUFACTURED BY Upsite Technologies. THIS DRAWING IS SUBJECT TO CHANGE WITHOUT NOTICE.